



Abstract Submission Manual



How to submit an abstract?

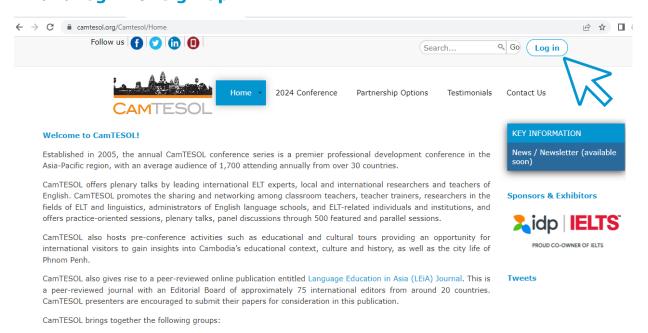


How to join a presentation?



How to submit an abstract?

Step 1: Go to the CamTESOL Website: https://camtesol.org/ and log-in or sign-up.



If you have already had a CamTESOL account, please type in your email and password, and then click Login.

You may click on Create an account? if you are a new user. For more information about how to create an account, please download our CamTESOL First-time User Manual.





23-25 February 2024, Phnom Penh, Cambodia

How to submit an abstract?

Step 2: In Abstract and Presentation, click Submit an abstract for the CamTESOL Conference.

My Profile

Abstract and Presentation

Conference Registration

Conference Program

Abstract Selection Committee

General Info:

- The 20th Annual CamTESOL Conference will be held in-person from 23-25 February 2024, Phnom Penh, Cambodia.
- Each presentation will last 30 minutes, including Q&A.
- Some abstracts (including titles) may be edited for the program so that they reflect a standardized length and format of presentation.
- All presenters are encouraged to read the Abstract Submission Guideline before submitting abstracts. Click here to download the guidelines.

Key Dates

01 August - September 2023 : Call for Abstracts Opens

01 September 2023 : Early Registration Opens

Mid-October 2023 : Abstract Selection Results

December 2023 : Conference Program Released

01 February 2024 : Standard rate

23-24-25 February 2024: 20th Annual CamTESOL Conference

Submit abstract(s)

If you would like to submit your abstract, please click a link below.

Submit an abstract for the CamTESOL Conference



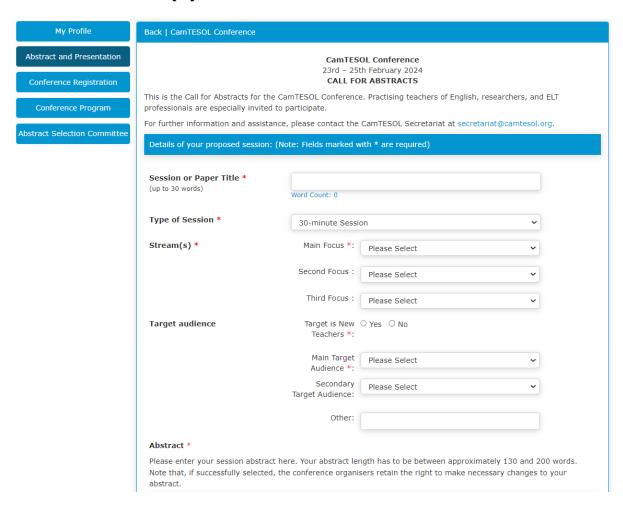




23-25 February 2024, Phnom Penh, Cambodia

How to submit an abstract?

Step 3: Fill in your information carefully. especially the ones with asterisks (*).







How to submit an abstract?

Step 4: For the numbers of speakers, please select:

- **1 (one):** If you are a solo presenter.
- **2 (two):** If you have one other co-presenter.
- **3 (three):** If you have two other co-presenters.



How to submit an abstract?

Step 5: Click submit.

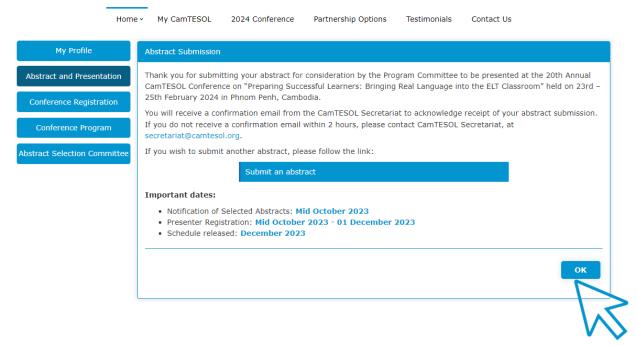






How to submit an abstract?

Step 6: After submitting, you will see this information.

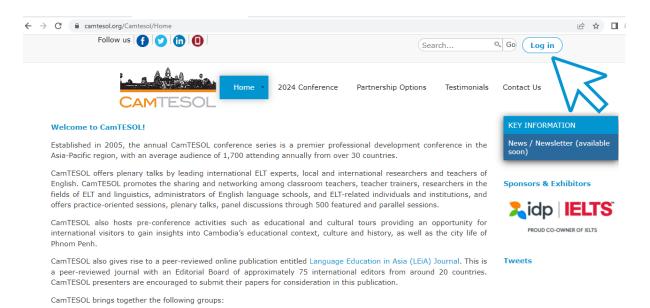


An email with a presentation code will be sent to you. You can share the code with your co-presenter(s) to join your presentation. You will get a confirmation email after they use the code to join.

Please click "OK" to view the summary of your submission.



Step 1: Go to the CamTESOL Website: https://camtesol.org/ and log-in or sign-up.



If you have already had a CamTESOL account, please type in your email and password, and then click Login.

You may click on Create an account? if you are a new user. For more information about how to create an account, please download our CamTESOL First-time User Manual.





Step 2: After you log in, you will arrive on this page. Look for Join Presentation.

2.1: Type in the Presentation Code which you can get from your copresenter who has already submitted the abstract, and click Search.



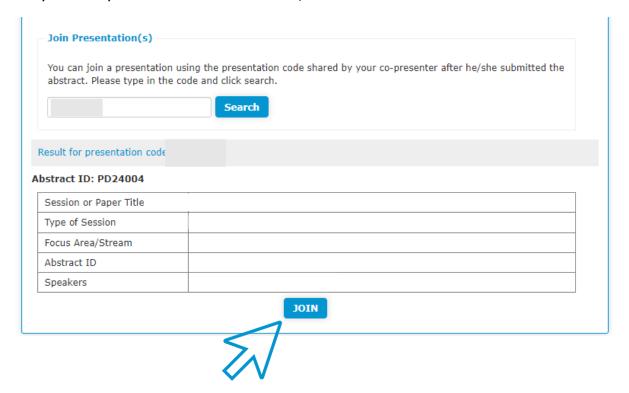
The 20th Annual CamTESOL Conference will be held in-person from 23-25 February 2024, Phnom Penh, Cambodia. Each presentation will last 30 minutes, including Q&A. Some abstracts (including titles) may be edited for the program so that they reflect a standardized length and format of presentation. All presenters are encouraged to read the Abstract Submission Guideline before submitting abstracts. Click here to download the guidelines. Key Dates 1 August - September 2023 : Call for Abstracts Opens September 2023 : Early Registration Opens Mid-October 2023 : Abstract Selection Results December 2023 : Conference Program Released 1 February 2024 : Standard rate 23-24-25 February 2024 : 20th Annual CamTESOL Conference

Submit abstract(s) If you would like to submit your abstract, please click a link below. Join Presentation(s) You can join a presentation using the presentation code shared by your co-presenter after he/she submitted the abstract. Please type in the code and click search. Search





2.2: You will see the information of Abstract Submission including your co-presenter's name. Then, click Join.

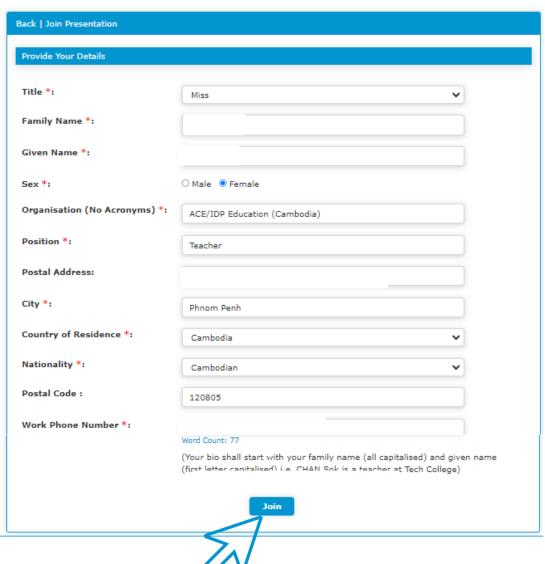






2.3: Please fill in your information carefully, and click Join at the

hattam of the form







2.4: After you join the presentation, you will see this information.

tract Submission	
_	as a co-presenter in the below abstract which was submitted for consideration by the ented at the CamTESOL Conference of the 20th Annual CamTESOL Conference.
details of your proposed se	ssion:
Session or Paper Title	
Type of Session	
Focus Area/Stream	
Abstract ID	
Speakers	
Sub	mit an abstract

You will receive a confirmation email regarding your joining the presentation.

Please click "OK" to view the summary of your join presentation/submission.

